UNIVERSALLY STRONG.

UNIVERSALLY SIMPLE.







UNIVERSAL

CASE STUDY Courtesy of Adamo Notarantonio, DDS, AAACD, FICOI

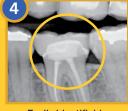




Duo-Link Universal cement dispensed into crown

Seated crowr





Final restoration

Easily identifiable on a radiograph

ORDERING INFORMATION

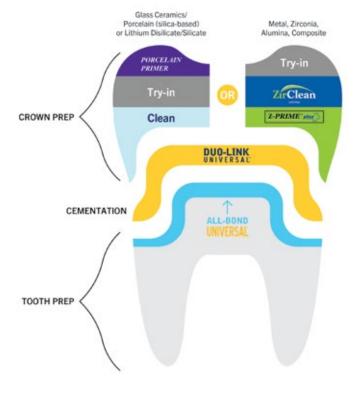
DUO-LINK UNIVERSAL SYSTEM KIT..

A-19620K 1 Dual-Syringe DUO-LINK UNIVERSAL Shade: UNIVERSAL (8g), 1 Bottle ALL-BOND UNIVERSAL (6ml), 1 Bottle Z-PRIME PLUS (2ml), 1 Bottle Porcelain Primer (3ml), Accessories, Instructions

1 DUAL-SYRINGE PACKAGE

1 Dual-syringe (8g), 15 Mixing Tips and Intraoral Tips, Instructions	
UNIVERSAL	. A-19030P
MILKY WHITE	. A-197MWF
ALL-BOND UNIVERSAL (6ml Bottle)	B-7202P
Z-PRIME PLUS (2ml Bottle)	B-6002P
ZIRCLEAN® (5g Syringe)	B-7351P
PORCELAIN PRIMER (10ml Bottle)	B-2221P

Call us! We're here to help: 1-800-247-3368 www.bisco.com





DUO-LINK UNIVERSALTM



BISCO

DUO-LINK UNIVERSAL[™]

The adhesive resin cement is specially formulated for cementation of ALL[†] indirect restorations. It is available in two esthetic shades, Universal and Milky White. Duo-Link Universal is intended for use with adhesives designed for compatibility with all dental materials, including all BISCO adhesives.



THE PERFECT FIT FOR YOUR OFFICE -



Extremely easy clean-up Formulated to allow for quick and easy removal of excess cement



Highly radiopaque Easily identified on radiographs for quick and effective diagnosis



CAD/CAM restorations Ideal for all chairside and Iab-fabricated restorations



Universal for all cementation procedures[†] Indicated for all crowns, bridges (fixed prosthesis), inlays, onlays, and posts/dowels, fabricated from metal, composite, porcelain, glass ceramics, zirconia, and alumina.



Easy to use Auto-mix, dual-syringe provides a consistent mix for immediate delivery



High degree of conversion High degree of conversion in both lightand self-cured modes ensures a strong, long lasting restoration



Two shades Universal shade is a translucent A2 and the Milky White shade is more opaque and can be used to mask darker tooth preps

WHAT'S IN THE **KIT?**

The Duo-Link Universal kit is an adhesive cementation system. The combination of award-winning, innovative products provides high retention and durability of indirect substrates in a simple, universal, and easy-to-use kit.

DUO-LINK UNIVERSAL

This adhesive resin cement specially formulated for cementation of ALL[†] indirect restorations


ALL-BOND UNIVERSAL

Light cure, MDP containing, truly universal, single bottle adhesive

PORCELAIN PRIMER Silane coupling agent for all glass

Silane coupling agent for all glass ceramics surfaces

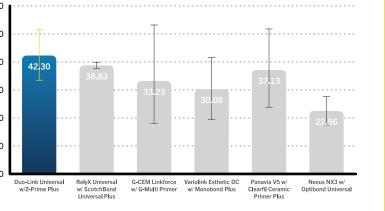
Z-PRIME[™] PLUS Single component and MDP containing primer for zirconia and metal surfaces



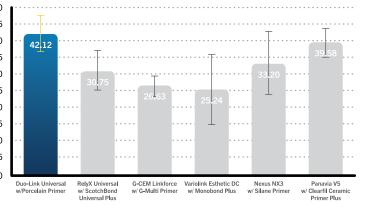
† It is recommended to use BISCO's CHOICE™ 2 for veneer cementation.



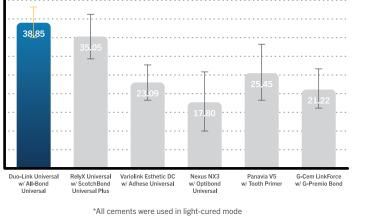
SBS Zirconia (Sandblasted)



SBS e.max (Etched)



SBS Dentin (Total Etch)



Trademarks are property of their respective owners.

DUO-LINK UNIVERSAL **PREP AND CEMENTATION** STEP BY STEP

RESTORATION TREATMENT**

Glass Ceramics/porcelain (silica-based) or Lithium Disilicate/Silicate



After try-in, decontaminate the internal suface

2

3

4

Apply Porcelain Primer to restoration

After trv-in, decontaminate the

internal suface

Apply **Z-Prime Plus** to restoration

Metal, Zirconia, Alumina, Composite

ETCHING



SELF ETCHING: Wash thoroughly with water spray. Remove excess water (do not desiccate)



TOTAL ETCHING: Prepare cavity. Wash thoroughly with water spray, apply phosphoric acid etchant and rinse thoroughly. Preparation should be visibly moist



SELECTIVE ETCHING: If prep includes enamel. Prepare cavity. Wash thoroughly with water spray. Apply phosphoric acid etchant only to enamel, and rinse thoroughly. Preparation should be visibly moist

ADHESIVE APPLICATION



B. Air-dry



C. Light cure for 10 seconds

CEMENTATION



A. Apply All-Bond Universal



B. Seat the restoration



C. Tack cure the margins for 2-3 seconds and remove excess cement prior to final curing

** Refer to complete instructions for use for detailed technique and instructions.